Sample Problem

Asteroid falling from space, mechanical energy

An asteroid, headed directly toward Earth, has a speed of 12 km/s relative to the planet when the asteroid is 10 Earth radii from Earth's center. Neglecting the effects of Earth's atmosphere on the asteroid, find the asteroid's speed v_f when it reaches Earth's surface.

KEY IDEAS

Because we are to neglect the effects of the atmosphere on the asteroid, the mechanical energy of the asteroid–Earth system is conserved during the fall. Thus, the final mechanical energy (when the asteroid reaches Earth's surface) is equal to the initial mechanical energy. With kinetic energy Kand gravitational potential energy U, we can write this as

$$K_f + U_f = K_i + U_i. (13-29)$$

Also, if we assume the system is isolated, the system's linear momentum must be conserved during the fall. Therefore, the momentum change of the asteroid and that of Earth must be equal in magnitude and opposite in sign. However, because Earth's mass is so much greater than the asteroid's mass, the change in Earth's speed is negligible relative to the change in the asteroid's speed. So, the change in Earth's kinetic energy is also negligible. Thus, we can assume that the kinetic energies in Eq. 13-29 are those of the asteroid alone.

Calculations: Let *m* represent the asteroid's mass and *M* represent Earth's mass $(5.98 \times 10^{24} \text{ kg})$. The asteroid is initially at distance $10R_F$ and finally at distance R_F , where R_F is



Earth's radius (6.37 × 10⁶ m). Substituting Eq. 13-21 for U and $\frac{1}{2}mv^2$ for K, we rewrite Eq. 13-29 as

$$\frac{1}{2}mv_f^2 - \frac{GMm}{R_E} = \frac{1}{2}mv_i^2 - \frac{GMm}{10R_E}$$

Rearranging and substituting known values, we find

$$v_f^2 = v_i^2 + \frac{2GM}{R_E} \left(1 - \frac{1}{10} \right)$$

= $(12 \times 10^3 \text{ m/s})^2$
+ $\frac{2(6.67 \times 10^{-11} \text{ m}^3/\text{kg} \cdot \text{s}^2)(5.98 \times 10^{24} \text{ kg})}{6.37 \times 10^6 \text{ m}} 0.9$
= $2.567 \times 10^8 \text{ m}^2/\text{s}^2$,

and

$$v_f = 1.60 \times 10^4 \text{ m/s} = 16 \text{ km/s}.$$
 (Answer)

At this speed, the asteroid would not have to be particularly large to do considerable damage at impact. If it were only 5 m across, the impact could release about as much energy as the nuclear explosion at Hiroshima. Alarmingly, about 500 million asteroids of this size are near Earth's orbit, and in 1994 one of them apparently penetrated Earth's atmosphere and exploded 20 km above the South Pacific (setting off nuclear-explosion warnings on six military satellites). The impact of an asteroid 500 m across (there may be a million of them near Earth's orbit) could end modern civilization and almost eliminate humans worldwide.

Additional examples, video, and practice available at WileyPLUS

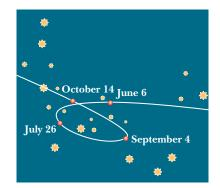


Fig. 13-11 The path seen from Earth for the planet Mars as it moved against a background of the constellation Capricorn during 1971. The planet's position on four days is marked. Both Mars and Earth are moving in orbits around the Sun so that we see the position of Mars relative to us; this relative motion sometimes results in an apparent loop in the path of Mars.

13-7 Planets and Satellites: Kepler's Laws

The motions of the planets, as they seemingly wander against the background of the stars, have been a puzzle since the dawn of history. The "loop-the-loop" motion of Mars, shown in Fig. 13-11, was particularly baffling. Johannes Kepler (1571-1630), after a lifetime of study, worked out the empirical laws that govern these motions. Tycho Brahe (1546-1601), the last of the great astronomers to make observations without the help of a telescope, compiled the extensive data from which Kepler was able to derive the three laws of planetary motion that now bear Kepler's name. Later, Newton (1642-1727) showed that his law of gravitation leads to Kepler's laws.

In this section we discuss each of Kepler's three laws. Although here we apply the laws to planets orbiting the Sun, they hold equally well for satellites, either natural or artificial, orbiting Earth or any other massive central body.

1. THE LAW OF ORBITS: All planets move in elliptical orbits, with the Sun at one focus.

Figure 13-12 shows a planet of mass *m* moving in such an orbit around the Sun, whose mass is *M*. We assume that $M \ge m$, so that the center of mass of the planet–Sun system is approximately at the center of the Sun.

13-7 PLANETS AND SATELLITES: KEPLER'S LAWS 343

The orbit in Fig. 13-12 is described by giving its **semimajor axis** a and its **eccentricity** e, the latter defined so that ea is the distance from the center of the ellipse to either focus F or F'. An eccentricity of zero corresponds to a circle, in which the two foci merge to a single central point. The eccentricities of the planetary orbits are not large; so if the orbits are drawn to scale, they look circular. The eccentricity of the ellipse of Fig. 13-12, which has been exaggerated for clarity, is 0.74. The eccentricity of Earth's orbit is only 0.0167.

2. THE LAW OF AREAS: A line that connects a planet to the Sun sweeps out equal areas in the plane of the planet's orbit in equal time intervals; that is, the rate dA/dt at which it sweeps out area A is constant.

Qualitatively, this second law tells us that the planet will move most slowly when it is farthest from the Sun and most rapidly when it is nearest to the Sun. As it turns out, Kepler's second law is totally equivalent to the law of conservation of angular momentum. Let us prove it.

The area of the shaded wedge in Fig. 13-13*a* closely approximates the area swept out in time Δt by a line connecting the Sun and the planet, which are separated by distance *r*. The area ΔA of the wedge is approximately the area of a triangle with base $r\Delta\theta$ and height *r*. Since the area of a triangle is one-half of the base times the height, $\Delta A \approx \frac{1}{2}r^2 \Delta\theta$. This expression for ΔA becomes more exact as Δt (hence $\Delta \theta$) approaches zero. The instantaneous rate at which area is being swept out is then

$$\frac{dA}{dt} = \frac{1}{2}r^2\frac{d\theta}{dt} = \frac{1}{2}r^2\omega,$$
(13-30)

in which ω is the angular speed of the rotating line connecting Sun and planet.

Figure 13-13*b* shows the linear momentum \vec{p} of the planet, along with the radial and perpendicular components of \vec{p} . From Eq. 11-20 ($L = rp_{\perp}$), the magnitude of the angular momentum \vec{L} of the planet about the Sun is given by the product of *r* and p_{\perp} , the component of \vec{p} perpendicular to *r*. Here, for a planet of mass *m*,

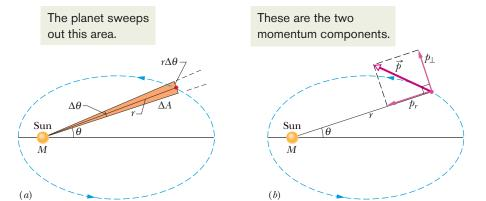
$$L = rp_{\perp} = (r)(mv_{\perp}) = (r)(m\omega r)$$

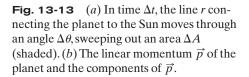
= $mr^2\omega$, (13-31)

where we have replaced v_{\perp} with its equivalent ωr (Eq. 10-18). Eliminating $r^2 \omega$ between Eqs. 13-30 and 13-31 leads to

$$\frac{dA}{dt} = \frac{L}{2m}.$$
(13-32)

If dA/dt is constant, as Kepler said it is, then Eq. 13-32 means that L must also be constant—angular momentum is conserved. Kepler's second law is indeed equivalent to the law of conservation of angular momentum.





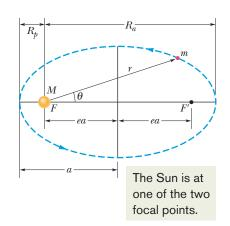


Fig. 13-12 A planet of mass *m* moving in an elliptical orbit around the Sun. The Sun, of mass *M*, is at one focus *F* of the ellipse. The other focus is *F'*, which is located in empty space. Each focus is a distance *ea* from the ellipse's center, with *e* being the eccentricity of the ellipse. The semimajor axis *a* of the ellipse, the perihelion (nearest the Sun) distance R_p , and the aphelion (farthest from the Sun) distance R_a are also shown.

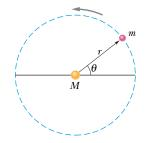


Fig. 13-14 A planet of mass *m* moving around the Sun in a circular orbit of radius *r*.

			1 - 2	
Ta	<u>ел</u>	-		

Kepler's Law of Periods for the Solar System

Planet	Semimajor Axis $a (10^{10} \text{ m})$	Period T(y)	T^{2}/a^{3} (10 ⁻³⁴ y ² /m ³)
Mercury	5.79	0.241	2.99
Venus	10.8	0.615	3.00
Earth	15.0	1.00	2.96
Mars	22.8	1.88	2.98
Jupiter	77.8	11.9	3.01
Saturn	143	29.5	2.98
Uranus	287	84.0	2.98
Neptune	450	165	2.99
Pluto	590	248	2.99

3. THE LAW OF PERIODS: The square of the period of any planet is proportional to the cube of the semimajor axis of its orbit.

To see this, consider the circular orbit of Fig. 13-14, with radius r (the radius of a circle is equivalent to the semimajor axis of an ellipse). Applying Newton's second law (F = ma) to the orbiting planet in Fig. 13-14 yields

$$\frac{GMm}{r^2} = (m)(\omega^2 r). \tag{13-33}$$

Here we have substituted from Eq. 13-1 for the force magnitude *F* and used Eq. 10-23 to substitute $\omega^2 r$ for the centripetal acceleration. If we now use Eq. 10-20 to replace ω with $2\pi/T$, where *T* is the period of the motion, we obtain Kepler's third law:

$$T^{2} = \left(\frac{4\pi^{2}}{GM}\right)r^{3} \qquad \text{(law of periods)}.$$
 (13-34)

The quantity in parentheses is a constant that depends only on the mass M of the central body about which the planet orbits.

Equation 13-34 holds also for elliptical orbits, provided we replace r with a, the semimajor axis of the ellipse. This law predicts that the ratio T^2/a^3 has essentially the same value for every planetary orbit around a given massive body. Table 13-3 shows how well it holds for the orbits of the planets of the solar system.

CHECKPOINT 4

Satellite 1 is in a certain circular orbit around a planet, while satellite 2 is in a larger circular orbit. Which satellite has (a) the longer period and (b) the greater speed?

Sample Problem

Kepler's law of periods, Comet Halley

Comet Halley orbits the Sun with a period of 76 years and, in 1986, had a distance of closest approach to the Sun, its *perihelion distance* R_p , of 8.9×10^{10} m. Table 13-3 shows that this is between the orbits of Mercury and Venus.

(a) What is the comet's farthest distance from the Sun, which is called its *aphelion distance* R_a ?

KEY IDEAS

From Fig. 13-12, we see that $R_a + R_p = 2a$, where *a* is the semimajor axis of the orbit. Thus, we can find R_a if we first find *a*. We can relate *a* to the given period via the law of periods (Eq. 13-34) if we simply substitute the semimajor axis *a* for *r*.

Calculations: Making that substitution and then solving for *a*, we have

$$a = \left(\frac{GMT^2}{4\pi^2}\right)^{1/3}.$$
 (13-35)

If we substitute the mass M of the Sun, 1.99×10^{30} kg, and the period T of the comet, 76 years or 2.4×10^9 s, into Eq. 13-35, we find that $a = 2.7 \times 10^{12}$ m. Now we have

 $\begin{aligned} R_a &= 2a - R_p \\ &= (2)(2.7 \times 10^{12} \text{ m}) - 8.9 \times 10^{10} \text{ m} \\ &= 5.3 \times 10^{12} \text{ m.} \end{aligned} \tag{Answer}$

Table 13-3 shows that this is a little less than the semimajor axis of the orbit of Pluto. Thus, the comet does not get farther from the Sun than Pluto.

(b) What is the eccentricity *e* of the orbit of comet Halley?

KEY IDEA

We can relate e, a, and R_p via Fig. 13-12, in which we see that $ea = a - R_p$.

Calculation: We have

$$e = \frac{a - R_p}{a} = 1 - \frac{R_p}{a}$$
(13-36)

$$= 1 - \frac{8.9 \times 10^{10} \,\mathrm{m}}{2.7 \times 10^{12} \,\mathrm{m}} = 0.97.$$
 (Answer)

This tells us that, with an eccentricity approaching unity, this orbit must be a long thin ellipse.

Additional examples, video, and practice available at WileyPLUS

345

13-8 SATELLITES: ORBITS AND ENERGY

13-8 Satellites: Orbits and Energy

As a satellite orbits Earth in an elliptical path, both its speed, which fixes its kinetic energy K, and its distance from the center of Earth, which fixes its gravitational potential energy U, fluctuate with fixed periods. However, the mechanical energy E of the satellite remains constant. (Since the satellite's mass is so much smaller than Earth's mass, we assign U and E for the Earth-satellite system to the satellite alone.)

The potential energy of the system is given by Eq. 13-21:

$$U = -\frac{GMm}{r}$$

(with U = 0 for infinite separation). Here *r* is the radius of the satellite's orbit, assumed for the time being to be circular, and *M* and *m* are the masses of Earth and the satellite, respectively.

To find the kinetic energy of a satellite in a circular orbit, we write Newton's second law (F = ma) as

$$\frac{GMm}{r^2} = m \frac{v^2}{r},\tag{13-37}$$

where v^2/r is the centripetal acceleration of the satellite. Then, from Eq. 13-37, the kinetic energy is

$$K = \frac{1}{2}mv^2 = \frac{GMm}{2r},$$
 (13-38)

which shows us that for a satellite in a circular orbit,

$$K = -\frac{U}{2} \qquad \text{(circular orbit).} \tag{13-39}$$

The total mechanical energy of the orbiting satellite is

or

$$E = K + U = \frac{GMm}{2r} - \frac{GMm}{r}$$
$$E = -\frac{GMm}{2r}$$
 (circular orbit). (13-40)

This tells us that for a satellite in a circular orbit, the total energy E is the negative of the kinetic energy K:

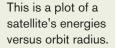
$$E = -K$$
 (circular orbit). (13-41)

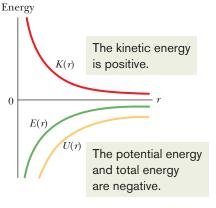
For a satellite in an elliptical orbit of semimajor axis a, we can substitute a for r in Eq. 13-40 to find the mechanical energy:

$$E = -\frac{GMm}{2a} \qquad \text{(elliptical orbit).} \tag{13-42}$$

Equation 13-42 tells us that the total energy of an orbiting satellite depends only on the semimajor axis of its orbit and not on its eccentricity e. For example, four orbits with the same semimajor axis are shown in Fig. 13-15; the same satellite would have the same total mechanical energy E in all four orbits. Figure 13-16 shows the variation of K, U, and E with r for a satellite moving in a circular orbit about a massive central body.

Fig. 13-16 The variation of kinetic energy K, potential energy U, and total energy E with radius r for a satellite in a circular orbit. For any value of r, the values of U and E are negative, the value of K is positive, and E = -K. As $r \rightarrow \infty$, all three energy curves approach a value of zero.





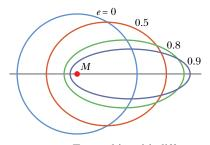
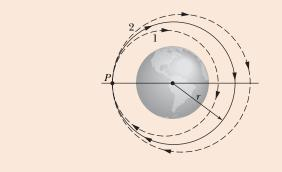


Fig. 13-15 Four orbits with different eccentricities e about an object of mass M. All four orbits have the same semimajor axis a and thus correspond to the same total mechanical energy E.

CHECKPOINT 5

In the figure here, a space shuttle is initially in a circular orbit of radius r about Earth. At point P, the pilot briefly fires a forward-pointing thruster to decrease the shuttle's kinetic energy K and mechanical energy E. (a) Which of the dashed elliptical orbits shown in the figure will the shuttle then take? (b) Is the orbital period T of the shuttle (the time to return to P) then greater than, less than, or the same as in the circular orbit?



Sample Problem

Mechanical energy of orbiting bowling ball

A playful astronaut releases a bowling ball, of mass m = 7.20 kg, into circular orbit about Earth at an altitude h of 350 km.

(a) What is the mechanical energy E of the ball in its orbit?

KEY IDEA

We can get *E* from the orbital energy, given by Eq. 13-40 (E = -GMm/2r), if we first find the orbital radius *r*. (It is *not* simply the given altitude.)

Calculations: The orbital radius must be

$$r = R + h = 6370 \text{ km} + 350 \text{ km} = 6.72 \times 10^6 \text{ m},$$

in which R is the radius of Earth. Then, from Eq. 13-40, the mechanical energy is

$$E = -\frac{GMm}{2r}$$

= $-\frac{(6.67 \times 10^{-11} \,\mathrm{N \cdot m^2/kg^2})(5.98 \times 10^{24} \,\mathrm{kg})(7.20 \,\mathrm{kg})}{(2)(6.72 \times 10^6 \,\mathrm{m})}$
= $-2.14 \times 10^8 \,\mathrm{I} = -214 \,\mathrm{MI}$ (Answer)

(b) What is the mechanical energy E_0 of the ball on the launchpad at Cape Canaveral (before it, the astronaut, and the spacecraft are launched)? From there to the orbit, what is the change ΔE in the ball's mechanical energy?



Additional examples, video, and practice available at WileyPLUS

KEY IDEA

On the launchpad, the ball is *not* in orbit and thus Eq. 13-40 does *not* apply. Instead, we must find $E_0 = K_0 + U_0$, where K_0 is the ball's kinetic energy and U_0 is the gravitational potential energy of the ball–Earth system.

Calculations: To find U_0 , we use Eq. 13-21 to write

$$U_0 = -\frac{GMm}{R}$$

= $-\frac{(6.67 \times 10^{-11} \,\mathrm{N \cdot m^2/kg^2})(5.98 \times 10^{24} \,\mathrm{kg})(7.20 \,\mathrm{kg})}{6.37 \times 10^6 \,\mathrm{m}}$
= $-4.51 \times 10^8 \,\mathrm{I} = -451 \,\mathrm{MI}$

The kinetic energy K_0 of the ball is due to the ball's motion with Earth's rotation. You can show that K_0 is less than 1 MJ, which is negligible relative to U_0 . Thus, the mechanical energy of the ball on the launchpad is

$$E_0 = K_0 + U_0 \approx 0 - 451 \text{ MJ} = -451 \text{ MJ}.$$
 (Answer)

The *increase* in the mechanical energy of the ball from launchpad to orbit is

$$\Delta E = E - E_0 = (-214 \text{ MJ}) - (-451 \text{ MJ})$$

= 237 MJ. (Answer

This is worth a few dollars at your utility company. Obviously the high cost of placing objects into orbit is not due to their required mechanical energy.